アクロレインのラットを用いた吸入によるがん原性試験報告書

試験番号:0816

FIGURES

FIGURES

FIGURE 1	SURVIVAL ANIMAL RATE OF MALE RATS IN THE 2-YEAR INHALATION STUDY OF ACROLEIN
FIGURE 2	SURVIVAL ANIMAL RATE OF FEMALE RATS IN THE 2-YEAR INHALATION STUDY OF ACROLEIN
FIGURE 3	BODY WEIGHT CHANGES OF MALE RATS IN THE 2-YEAR INHALATION STUDY OF ACROLEIN
FIGURE 4	BODY WEIGHT CHANGES OF FEMALE RATS IN THE 2-YEAR INHALATION STUDY OF ACROLEIN
FIGURE 5	FOOD CONSUMPTION CHANGES OF MALE RATS IN THE 2-YEAR INHALATION STUDY OF ACROLEIN
FIGURE 6	FOOD CONSUMPTION CHANGES OF FEMALE RATS IN THE 2-YEAR INHALATION STUDY OF ACROLEIN

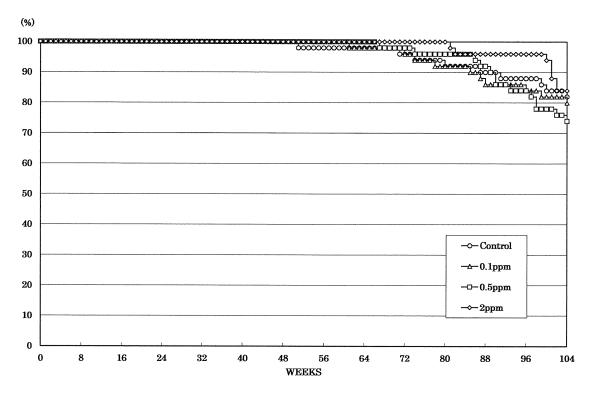


FIGURE 1 SURVIVAL ANIMAL RATE OF MALE RATS IN THE 2-YEAR INHALATION STUDY OF ACROLEIN

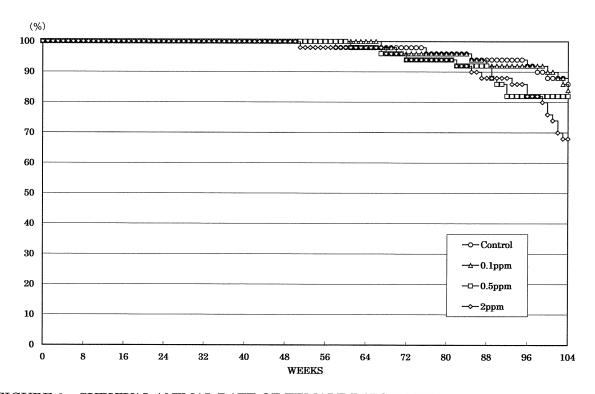


FIGURE 2 SURVIVAL ANIMAL RATE OF FEMALE RATS IN THE 2-YEAR INHALATION STUDY OF ACROLEIN

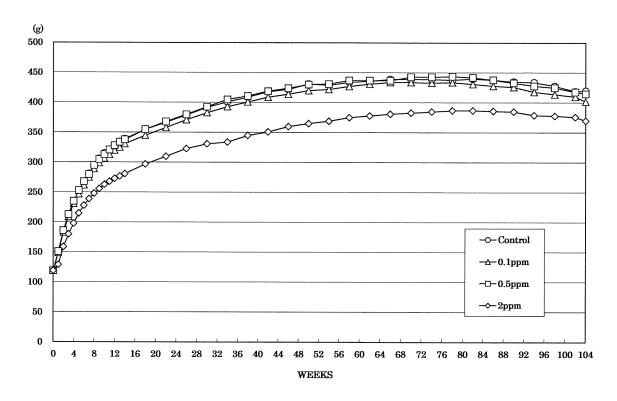


FIGURE 3 BODY WEIGHT CHANGES OF MALE RATS IN THE 2-YEAR INHALATION STUDY OF ACROLEIN

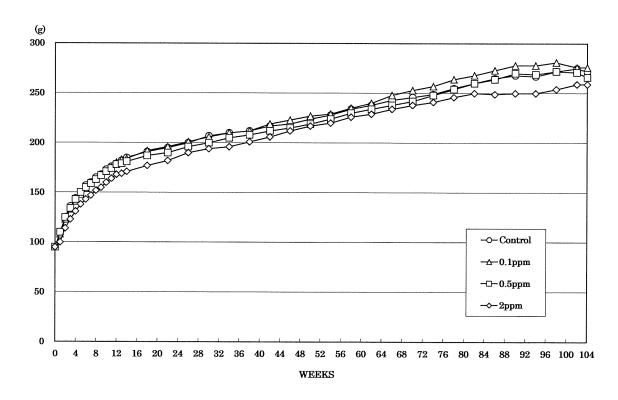


FIGURE 4 BODY WEIGHT CHANGES OF FEMALE RATS IN THE 2-YEAR INHALATION STUDY OF ACROLEIN

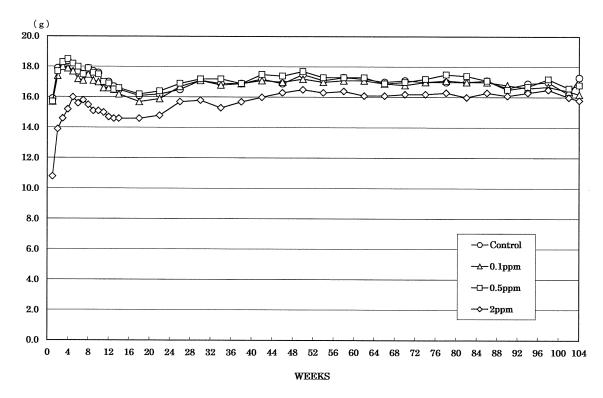


FIGURE 5 FOOD CONSUMPTION CHANGES OF MALE RATS IN THE 2-YEAR INHALATION STUDY OF ACROLEIN

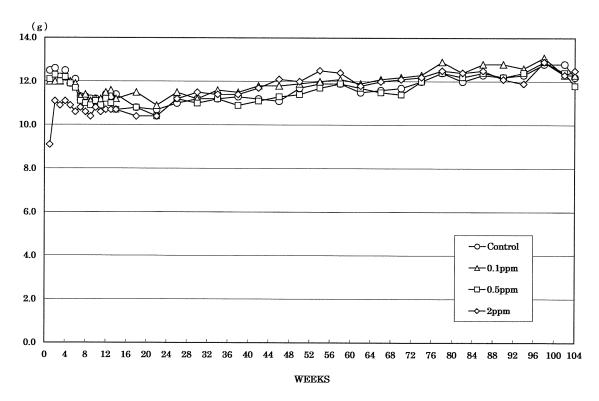


FIGURE 6 FOOD CONSUMPTION CHANGES OF FEMALE RATS IN THE 2-YEAR INHALATION STUDY OF ACROLEIN