まんがでわかる



倉庫業の安全衛生

Learn Through Manga
Safety and Health in the Warehousing Industry



These audiovisual materials have been prepared for the purpose of teaching the basics of safety and health for all those employed at workplaces related to the warehousing industry.





Alright,
let's take a look at the main
causes of industrial accidents.

Deaths and Injuries due to Industrial Accidents

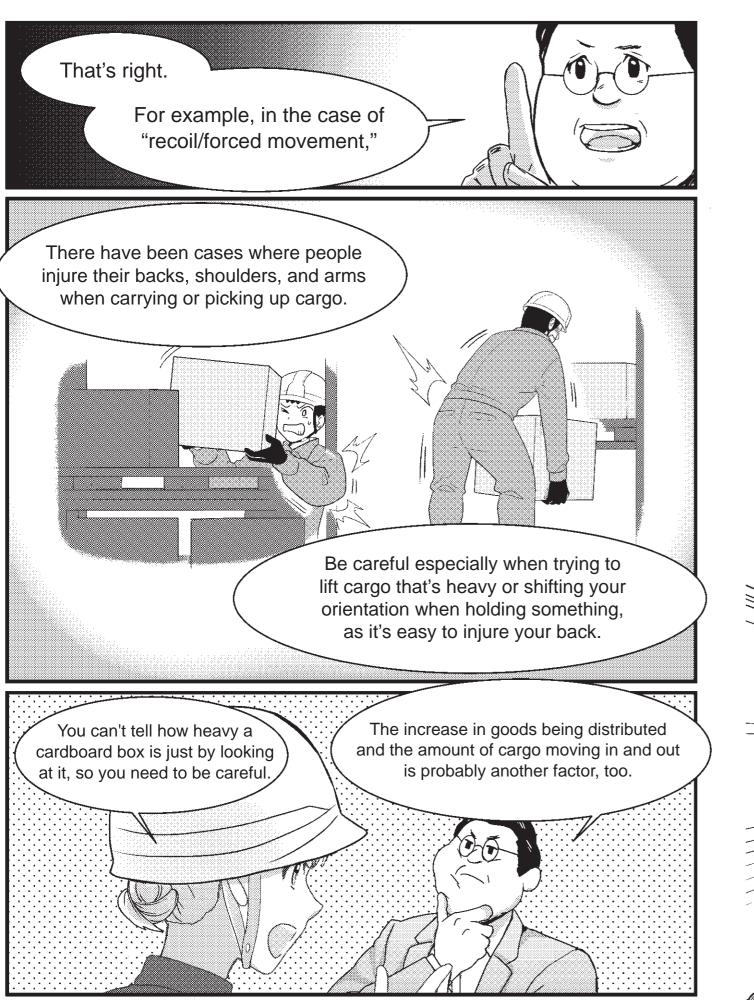
1	Recoil/forced movement	151(22%)
2	Falling over	143(21%)
3	Crashes and falls	94(14%)
4	Getting caught/trapped	86(13%)
5	Getting hit	61(9%)

Reference: Accidents resulting in death or injury (confirmed 2020 figures) from the "Worker Death, Injury and Illness Report" on the Ministry of Health, Labour and Welfare's Workplace Safety Website (The rate of occurrence is the percentage of the total number of incidents (685) in 2020)


"Recoil/forced movement,"

"falling over," and "crashes and falls"

are really common...











CASE 1







































CASE 2


































CASE 3

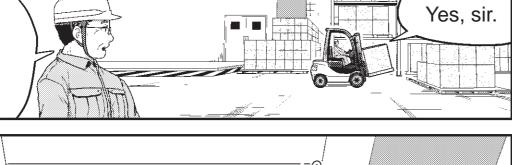


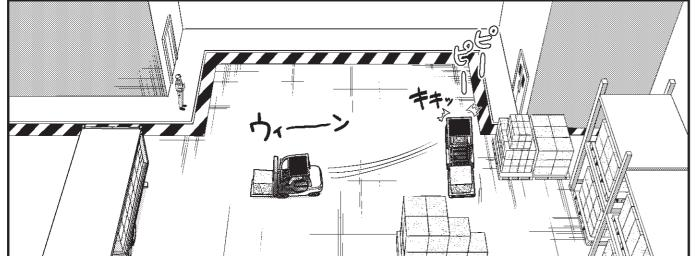
I've gotten pretty used to driving a forklift!




Almost done hauling this. Let me get this over with!

Check your perimeter!


















































Key Points to Watch Out For in the Warehousing Industry



Heavy objects




When carrying cargo, pay attention to its weight and size to prevent back pain and other problems.

2 Ground in front of you



When carrying cargo, pay attention to your peripheral vision so you don't trip and fall over.

3 High places




Be careful not to fall when working in high up places.

| No-entry areas / Forklifts



Never pass through no-entry areas or near forklifts.






Watch out for these as well!

Safety and Health Tips!



1 Limit heavy weights to prevent back pain



When carrying heavy cargo, men should not carry anything heavier than 40% of their body weight and women should not carry anything heavier than 24% by hand.


(Based on the Ministry of Health, Labour and Welfare's Guidelines on the Prevention of Low Back Pain in the Workplace)

2 | Wear protective headgear (helmets)



Always wear a helmet in order to work safely in the warehouse. Don't take off your helmet just because it's hot.


3 Use ladders and stepladders properly



Don't climb to the top of stepladders, and don't set up ladders and stepladders where their footing will be unsteady.

*See "Learn Through Manga - Basics of Safety and Health and

4 Heatstroke




In hot weather, watch out for heatstroke in the warehouse. If you feel unwell, speak with someone right away.

*See "Learn Through Manga - Basics of Safety and Health and Industrial Accident Prevention" (general material) for more details

Learn Through Illustration


Know the dangers that lurk in your workplace!

Hazard Prediction Training





Key points on hazards!





Keep things tidy around entrances and exits, and take care not to trip.



Watch your step.



Steer clear of moving forklifts.



Consider if there are any other points of hazard as well.

Learn Through Manga

Safety and Health in the Warehousing Industry

Issued 3/2022

Published by: Ministry of Health, Labour and Welfare

Planning by: Mizuho Research & Technologies, Ltd.

In cooperation with: Working Group for the Development of Safety and Health

Education Materials for the Wholesale and Warehousing Industries

Produced by: Sideranch Inc.



Contact information regarding this material
Safety Division,
Industrial Safety and Health Department,
Labour Standards Bureau,
Ministry of Health, Labour and Welfare