# [7] Equal Employment and Child Welfare

# Measures to Ensure Equal Opportunity and Treatment between Males and Females in Employment

#### Overview

# Outline of Measures to Ensure Equal Opportunity and Treatment between Males and Females in Employment

The Equal Employment Opportunity Act prohibits discrimination against female workers in terms of recruitment, hiring, assignment, promotion, training, fringe benefits, mandatory retirement age, retirement, resignation and dismissal.

The Equal Employment office of the Prefectural Labour Bureau offers administrative guidance to businesses in order to ensure full compliance with the Equal Employment opportunity Act, and provides consultation to female

workers. The office gives assistance to female workers who have disputes with their employers by providing advice, guidance, and recommendation in the name of the director-general of the office and by helping them settle the conflicts individually through the Equal Opportunity Mediation Conference, an intermediary organization.

The table below shows the numbers of cases the Equal Employment Office of the Prefectural Labour Bureaus provided consultation and guidance to correct employment management systems.

#### Points of the Equal Employment Opportunity Act

#### Prohibition of Discrimination on the Basis of Sex

- O Prohibition of discrimination on the basis of sex at each stage of employment management (Articles 5 and 6)
  - Egender discrimination shall be prohibited in recruitment, employment, assignment (including allocation of duties and grant of authority), promotion, demotion, training, specified welfare program, change in job type and employment status, encouragement of retirement, mandatory retirement age, dismissal, and renewal of the labour contract
- O Prohibition on indirect discrimination (Article 7)
  - Taking measures which apply a criterion concerning a person's condition other than the person's sex, and which is specified by Ordinance of the Ministry of Health, Labour and Welfare as measures that may cause a virtual discrimination by reason of a person's sex is prohibited except in a case where there is a legitimate reason to take such measures. [Measures specified by Ordinance of MHLW]
    - O To require workers' height, weight, and physically strength when recruiting and employing workers
    - To require changing residences as a condition for recruitment or acceptance of "managerial posts" under occupation-based employment management
    - O To require experience of transfer when promoting workers
    - \* Although acts other than those specified by ministerial ordinances do not constitute violation of the Equal Employment Opportunity Act, they may possibly judged as indirect discrimination in trial.
- O Special provisions of measures pertaining to female workers (Article 8)
- While prohibiting discriminatory treatment in principle due to sex, employers are not precluded from taking measures toward females only with the purpose of removing difference actually existing between males and females in employment.

#### Prohibition, etc. of Disadvantageous Treatment by Reason of Marriage, Pregnancy, Childbirth, etc. (Article 9)

- Prohibition on stipulating marriage, pregnancy, or childbirth as a reason for retirement of women workers
- Prohibition on dismissal due to marriage
- Prohibition on dismissal or give disadvantageous treatment by the reasons of pregnancy, childbirth, acquisition of maternity leave, or other reasons provided by ministerial ordinance of MHLW.
- Dismissal of women workers who are pregnant or in the first year after childbirth shall be void unless the employers prove that dismissals are not by reasons of pregnancy, etc.

#### Measures concerning sexual harassment (Article 11)

 Obligating employers to take necessary measures in terms of employment management to prevent sexual harassment in the workplaces

#### Measures for maternal health management (Articles 12, 13)

• Obligating employers to secure the necessary time off so that pregnant or female workers, during pregnancy or after childbirth, may receive the health guidance and medical examinations and necessary measures to enable the female workers to comply with the directions they receive based on the health guidance and medical examinations.

### Support for positive action by the government (Article 14)

• Consultation and other supports may be provided by the government for employers that take active efforts (positive action) so as to remove difference actual existing between males and females in employment

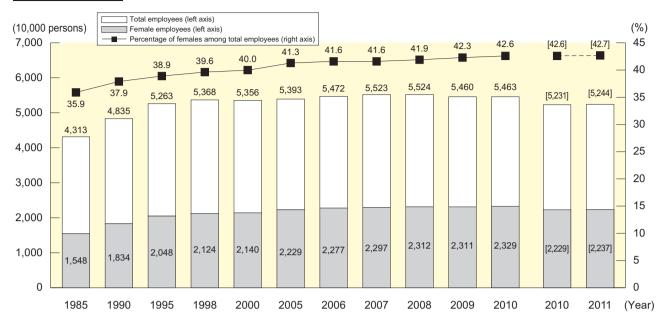
#### Relief measures for the cases of disputes between workers and employers

- O Voluntary resolution of complaints from the workers of the workplace (Article 15)
- O Assistance in the resolution of disputes by the directors of Prefectural Labour Offices (Article 17)
- O Conciliation at the Equal Opportunity Conciliation Conference (Articles 19 through 27)
  - · Conciliation shall be commenced upon application from either party or both parties involved in the dispute.
  - Prohibition on disadvantage treatment by reasons of making requests to the Head of Bureau of labour or conciliation application, etc.

#### Guidance necessary for law enforcement

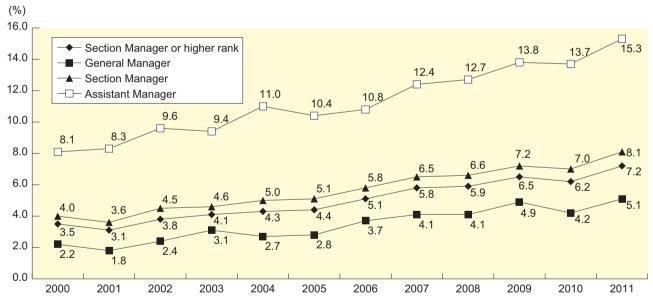
- O Request for reports and provision of advice, guidance, and recommendations by the Minister of Health, Labour and Welfare or the directors of Prefectural Labour Offices (Article 29)
- O Public announcement of names of enterprises that do not comply with the recommendations of the Minister of Health, Labour and Welfare (Article 30)
- O Civil fine of not more than ¥200,000 yen in case of not making a required report or making a false report (Article 33)
- \* Prohibition on disadvantage treatment for the reasons of pregnancy or child, etc., and obligation on sexual harassment prevention and maternal health management also apply to enterprises to which workers are dispatched (Article 47-2 of the Worker Dispatching Act)

#### **Detailed Data 1** Changes in Number of Employees (all industries)



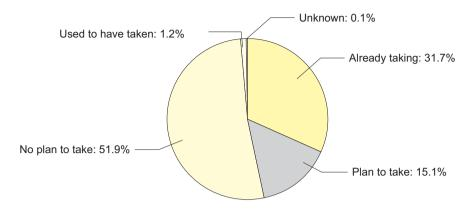
Source: "Labour Force Survey", Statistics Bureau, MIC (Note) The actual numbers and percentages for 2010 and 2011 in square brackets indicate nationwide figures excluding Iwate, Miyagi, and Fukushima Prefectures.

#### **Detailed Data 2 Changes in Percentage of Females in Managerial Posts**



Source: "Basic Survey on Wage Structure", MHLW

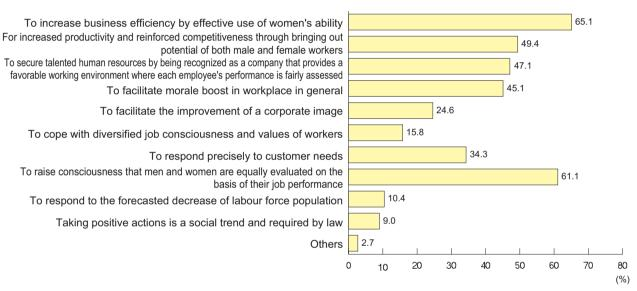
# Detailed Data 3 Companies that Take Positive Actions



Source: "FY2011 Basic Survey of Gender Equality in Employment Management", Equal Employment, Children and Families Bureau, MHLW

(Note) Excluding Iwate, Miyagi, and Fukushima Prefectures.

# Detailed Data 4 Percentage of Enterprises by Reason Why Promotion of Positive Actions is Required



Source: "FY2011 Basic Survey of Gender Equality in Employment Management", Equal Employment, Children and Families Bureau, MHLW

(Note) Excluding Iwate, Miyagi, and Fukushima Prefectures.

# Promotion of Measures to Support Balancing Work and Child Rearing/Family Care

#### Overview

In order to realize a society in which all workers who are eager to work while raising their children or taking care of family members can do so with a sense of security efforts have been made in developing a good work-life balance support system in accordance with the Child Care and Family Care Leave Act and creating workplace environment in which workers can easily utilize the system, etc. and with the aim of improving the percentage of females who continue to work after giving birth and the percentage of males taking child care leave, etc.

#### **Outline of the Child Care and Family Care Leave Act**

#### Child care/family care leave system

- Securing the right of a worker to take child care leave until the child turns one year old (one year and six months old in certain cases) (both parents can take child care leave for one year until the child turns one year and two months old if they take it together (Father and Mother Child Care Leave Plus))
- o Securing the right of workers to take family care leave once for each family member that is in need of constant care for up to a total of 93 days \* Fixed term workers that meet certain conditions can also take that type of leave

#### Measures to reduce work hours, etc.

- o Obligating business operators to adopt the measure of reducing the work hours (six hours a day in principle) of workers raising children aged 3 or younger
- o Obligating business operators to take one of the following measures for workers taking care of any family members that require constant care
  - [1] Reduced work hour system [2] Flexible work hour system
  - [3] Advancing or delaying start or finish hours
  - [4] Support measures for care expenses

#### Limitation on overtime

o A limit on overtime work to 24 hours a month and 150 hours a year if requested by workers raising children before the time of commencement of elementary school or they are taking care of family members

#### Exemption on overtime work

o Exemption on any overtime work if requested by workers raising children aged 3 or younger

#### Limited late-night work

o Limited late-night work if requested by workers raising children before the time of commencement of elementary school or they are taking care of family members

#### Sick/injured child care leave system

o Obligating business operators to grant sick/injured child care leave for 5 days per year with one child before the time of commencement of elementary school or 10 days a year with two or more children

#### Family care leave system

o Obligating business operators to grant family care leave for 5 days per year with one family member requiring care or 10 days a year with two or more family members

#### Consideration with transfers

o Obligation for business operators to take into consideration a workers' situation with regard to child/family care when wishing to transfer them

#### Prohibition on disadvantageous treatment

- o Prohibition on dismissal and other disadvantageous treatment for the reason of taking child care leave, etc.
- \* The underlined parts indicate those revised by the revised Act of June 2009
- Effective date of the revised Act: June 30, 2010 in principle (July 1, 2012 for part of the provisions for business operators that consistently employ no more than 100 workers)

#### Formulation/Implementation of Action Plans for Enterprises in Accordance with the Act on Advancement of Measures to Support Raising Next-Generation Children

(Temporary legislation with a 10-year term limit from April 2005)

#### Formulation of action plans

- Enterprises with 101 or more workers
  - Obligation
- Enterprises with 100 or less workers
- → Obligation to make effort

#### Report/ implementation

- · Report to respective Prefectural Labour Bureaus
- · Announcement of the plans and dissemination among workers
- Implementation of the plans toward achieving the goals

#### Completion of action plans/ achievement of goals

- · Formulation/implementation of action plans for the next term
- Request for authorization

#### Authorization by the Minister of Health. Labour and Welfare

- Authorization of enterprises that meet certain standards
- Enterprises may then use authorization marks on their products, etc.

#### **Example Action Plan**

- 1. Period of action plan: From dd/mm/yyyy to dd/mm/yyyy
- 2. Details

Raising the level of child care leave acquisition within the period of the action plan to be as follows

Males: Number of those taking child care leave per year: n Females: Acquisition rate: n% or more

#### Measures

dd/mm/yyyy Provide training for managers

dd/mm/yyyy Hold seminars on returning to the workplace for regular employees on child care leave who are willing to

#### Goal 2

Establish a "no overtime day" each month

dd/mm/vvvv Establish a discussion group within each department dd/mm/yyyy: Implement a campaign via company newsletters, etc

Goal n: .

Measures:

- Report status (as of the end of June, 2012)
  - 96.0% of enterprises with 101 or more workers 95.0% of enterprises with 301 or more workers 96.4% of enterprises with 101-300 workers
  - Number of enterprises of all sizes: 69,337
- Authorization status (as of the end of June, 2012) Authorized enterprises: 1,276



#### Favorable tax treatment system for authorized enterprises

During the period of the action plans one or more male workers took child care leave and the child care leave

Authorization standards

• The period of the action plans to be 2-5 years.
• Action plans are implemented and the goals set in the

action plans achieved.
"Measures equivalent to child care leave system or

measures to reduce work hours" were taken.

acquisition rate of females was 70% or more.

Additional depreciation deductions of 32% of the normally allowed depreciation limit for buildings, etc. acquired, newly constructed, extended, or reconstructed during a certain period of time (\*) of the business year, including the date of authorization, will be approved.

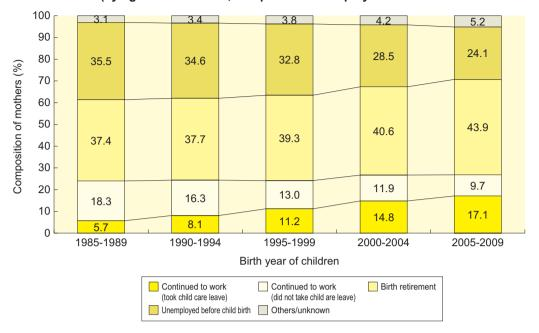
The period between the commencement date of the action

plans subject to authorization and the end of the business

year, including the date of authorization
The system is applicable to business operators authorized under the Act on Advancement of Measures to Support Raising Next-Generation Children in a business year commencing during the period of between April 1, 2011 and March 31, 2014.

### **Detailed Data 1**

# Percentage of Females who Continued to Work after Child Birth (by ages of child birth, composition of employment status before and after the first birth)



Source: "Fourteenth Japanese National Fertility Survey (Survey on Married Couples)", National Institute of Population and Social Security Research

# **Detailed Data 2** Percentage of Workers Taking Child Care Leave by Gender

(Unit: %)

	Percentage of female workers who took child care leavel among all female workers who had child birth	Percentage of male workers who took child care leave among all male workers whose spouses had child birth
FY 2004	70.6	0.56
FY 2005	72.3	0.50
FY 2007	89.7	1.56
FY 2008	90.6	1.23
FY 2009	85.6	1.72
FY 2010	83.7	1.38
FY 2011	87.8	2.63

Source: "Basic Survey of Employment Management of Women" (FY2004, FY2005), Equal Employment, Children and Families Bureau, MHLW

"Basic Survey of Gender Equality in Employment Management" (FY2007, FY2008, FY2009, FY2010, FY2011), Equal Employment, Children and Families Bureau, Ministry of Health, Labour and Welfare

(Note) The figures for FY2011 exclude lwate, Miyagi, and Fukushima Prefectures.

### Detailed Data 3 Percentage of Workers Taking Family Care Leave by Gender

(Unit: %)

		(01111. 70)			
	Percentage of female workers who took family care leave among all female regular workers	Percentage of male workers who took family care leave among all male regular workers			
FY 2002	0.08	0.03			
FY 2005	0.08	0.02			
FY 2008	0.11	0.03			

Source: "Basic Survey of Employment Management of Women" (FY2002, FY2005), Equal Employment, Children and Families Bureau, MHLW

"Basic Survey of Gender Equality in Employment Management" (FY2008), Equal Employment, Children and Families Bureau, MHLW

# **Measures for Part-Time Working**

#### **Overview**

#### **Outline of Measures for Part-Time Working**

In recent years, part-time workers have increased significantly and played essential roles in workplace. However treatment of part-time workers is not necessarily commensurate with their performance. It has been an issue to make part-time working attractive working styles so that part-time workers can use their abilities effectively.

#### Outline of the Act on Improvement, etc. of Employment Management for Part-Time Workers

Improving part-time workers' satisfaction, securing equal/balanced treatment comparing with that of ordinary workers, and promoting consideration to ordinary workers, etc. in order to create an employment environment for part-time workers to be able to effectively perform with their full abilities

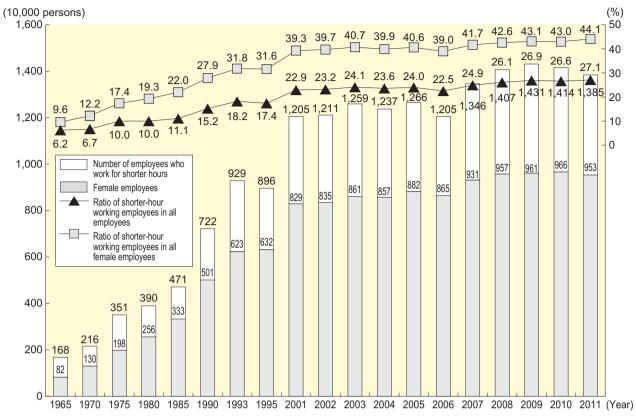
- 1. Delivery of documents of working conditions and explanation obligation
  - (1) In addition to the obligation to deliver documents under the Labour Standards Act business operators are also obliged to indicate clearly document any increases in wages, retirement allowances, and bonuses (punishable by a civil fine) (Article 6)
  - (2) Upon request from part-time workers business operators are obliged to explain to them for matters considered when making decisions concerning their treatment
- 2. Promotion of securing equal/balanced treatment (maintenance of the rule in which fair treatment is formulated according to achievements and contributions)
  - (1) With regard to all part-time workers, the business operator shall endeavor to ensure that the part-time workers' treatment is balanced with that of ordinary workers in terms of the decision of wages, the implementation of education and training, and the utilization of welfare facilities according to their various working conditions (Articles 9-11)
  - (2) With regard to Part-time Workers with Equal Job Description, the business operator shall not engage in discriminatory treatment (Article 8)
    - \* "Part-time Worker with Equal Job Description": Part-time workers whose job description and the system of the utilizaion of human resources are the equivalent to those of ordinary workers and who has concluded a labour contract without a definite period (including a fixed-term labour contract that is repeatedly renewed and is therefore reasonably deemed to be a labour contract without a definite period)
- 3. Promotion of transformation to ordinary workers

Business operators are obliged to take measures to promote their transformation to ordinary workers, including (i) when recruiting an ordinary worker making the position known to part-time workers, (ii) when newly assigning an ordinary worker providing part-time workers with the opportunity to applying for the position, and (iii) establishing examination systems for transformation to ordinary workers, etc. (Article 12)

- 4. Complaint handling/dispute resolution assistance
  - (1) Business operators are obliged to make the effort to achieve voluntary resolution of complaints (Article 19)
  - (2) Establishment of dispute resolution assistance and conciliation by the Director of the Prefectural Labour Bureau with regard to obligatory provisions (Article 20-24)

### **Detailed Data**

# Changes in Numbers and Ratio of Employees Who Work for Shorter Hours (those who work for less than 35 hours a week) - Other than agriculture and forestry -



Source: "Labour Force Survey," MIC

(Note) 1. The figures for 2011 exclude the 3 disaster-stricken prefectures (Iwate, Miyagi, and Fukushima Prefectures).

- 2. Number of employees excludes those on leave.
  - Ratio of female employees in all shorter-hour working employees: 68.8%
- Ratio of shorter-hour working employees in all female employees: 44.1%
- Ratio of shorter-hour working employees in all employees: 27.1%

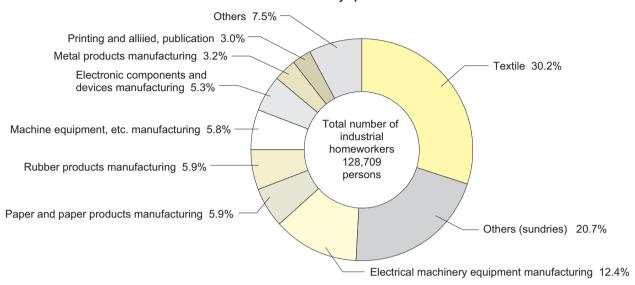
#### Measures for Industrial Homework and Telework at Home

#### Overview

#### **Outline of Measures for Industrial Homework**

The decision of thoroughness in the delivery of the industrial homeworker record and the lowest pay, well-known, the payment of pay, and measures such as securing the health and safety are promoted.

#### Ratio of number of industry specification industrial homework



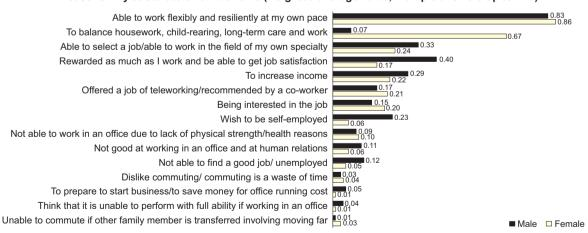
Source: "Briefing Survey on Industrial Homework" (October 2011), Equal Employment, Children and Families Bureau, MHLW

#### **Outline of Measures for Telework at Home**

Telework at home that people use information and tele-communications technology, working at home, mostly self-employed, providing various services, has increasingly become popular as a work style to allow workers who raise children or take care of family members to balance working life and family life, which draw public expectation and interest.

To realize sound development of teleworking at home the Ministry is promoting publicity and enlightenment activities on the guidelines and implementing support programs for home workers and orderers, including intermediaries, etc.

## Reasons why to start telework at home (weighted average value, multiple answers up to 2nd)



Source: "Survey Report on Telework at Home" (March 2009), Japan Productivity Center

#### **Birthrate Decline Measures**

#### Circumstances of childcare support measures **Overview** Agreement between 4 ministers (Minister of Education, Minister of Health and Welfare, Agreement between 3 ministers (Minister of Finance, Minister of Labour, and Minister of Construction) Minister of Health and Welfare, and Minister of Home Affairs) <1.57 shock> 1990 5-year emergency measures for childcare Angel Plan Dec 1994 Decided at the Cabinet Meeting on the promotion of measures for declining birthrate (From FY1995 to FY1999) Basic Policy on the Promotion of Measures for Declining Birthrate Dec. 1999 Agreement between 6 ministers (Minister of Finance, Minister of Education, Minister of Health and Welfare. Minister of Labour, and Minister of Construction, and Dec. 1999 New Angel Plan Minister of Home Affairs) (From FY2000 to FY2004) Decided by the Cabinet on July 6, 2001 Formulated by MHLW Policy on Support for Balancing Work and Childcare (the zero wait-listed children, etc.) July 2001 Plus One Measures to Halt the Declining Birthrate Sep. 2002 Enforced step-by-step from July 16, 2003 Enforced on Sep. 1, 2003 Act on Advancement of Measures to Support Raising Next-Generation Children Basic Act for Measures to Cope with July 2003 Society with Declining Birthrate Sep. Decided by the Cabinet on June 4, 2004 Outline of Measures against June 2004 Decided by the Meeting of Measures to Cope with a Society with a Declining Birthrate on December 24, 2004 the Declining Birthrate Dec. 2004 Plan for Supporting Child and Childcare (From FY2005 to FY2009) Apr. 2005 Decided by the Meeting of Measures to Cope with a Establishment and Society with a Declining Birthrate on June 20, 2006 implementation of plans of action by local public entities and companies June 2006 New Measures for Declining Birthrate Decided by the Meeting of Measures to Cope with a Society with a Declining Birthrate on December 27, 2007 "Japan to Support Children and Families" Work-Life Balance Charter Dec. 2007 Important Strategy Action Guidelines for Work-Life Balance Promotion "New Strategy for No Wait-listed Children at Day-care Centers" Feb. 2008 Decided by the Meeting of Measures to Cope with a Society with a Declining Birthrate on January 29, 2010 Decided by the Cabinet on January 29, 2010 Study Group on New Systems of Child and Childcare Jan. 2010 Vision for Child and Childcare Decided by the Meeting of Measures to Cope with a Society with a Declining Birthrate on June 29, 2010 Overview of the basic plan draft for the June 2010 new system of child and childcare "Taking in Advance" Project Nov. 2010 for Reducing Wait-listed Children Decided by the Meeting on Measures to Cope with a Society with a Declining Birthrate on July 29, 2011 Interim Report on New Child and Childcare Systems July 2011 Decided by the Meeting on Measures to Cope with a Society with a Declining Birthrate on March 2, 2012 Mar. 2012 Basic System Design of New Child and Childcare Systems Decided by the Cabinet and 3 draft acts related to new child and childcare systems submitted to the Diet on March 30, 2012 Draft Act on Child and Childcare Support Draft Act on Integrated Child Care Centers [\* Replaced by a draft revised Act on Certified Child Care Centers (introduced by the Diet members) (Note) after going through deliberations by the House of Representatives1 Draft Act on Arrangement of Relevant Acts Incidental to Enforcement of the Acton Child and Childcare Support and the Act on Integrated Child Care Centers (Note) The official title is the "Draft Act on Partial Revision of the Act on Advancement of Comprehensive Services Related to Education, Child Care, etc. of Preschool Children" Approved on August 2012 after being revised in the course of deliberations at the Diet

### **Current Status of Various Childcare Support Projects**

o Various childcare support services are considered not having been all available at neighborhoods

	Р	roject name	Contents	Actual status		
Home-visit support	Visi infa	t to all families with nts	1,496 municipalities (General Affairs Division, Equal Employment, Children and Families Bureau (as of July 1, 2011))			
Home-vis		ne-visiting childcare port services	Visiting families with children requiring childcare support to provide assistance and technical guidance, etc. on childcare/homework	1,005 municipalities (General Affairs Division, Equal Employment, Children and Families Bureau (as of July 1, 2011))		
aces for children		ional centers for dcare support	5,722 centers (FY2011 grant decision base)			
Gathering places for parents and children	Chil	d center services	Providing group/individual guidance for children via playing, education/guidance for after-school children, development of community-based activities such as Mothers' Clubs, etc., education/guidance for older children, consultation for childcare families, etc.	4,345 centers (2,732 public centers and 1,613 private centers) (as of October 2001)		
S	(tem	nporary childcare nporary day-care) rices	Providing urgent/temporary day-care services in case of parent's sickness or for relieving physical and mental burden of childcare, etc.	7,254 facilities (FY2011 grant decision base)		
Day-care services	n childcare services	Short-term admission for daily life assistance (short-stay) services	Providing day-care/protection services at facilities capable of providing appropriate protection, including foster homes, etc., in case of parents being unable to engage in childcare due to physical/mental/environmental reasons, including sickness and exhaustion, etc. (up to 7 days in principle)	656 facilities (FY2011 grant decision base)		
Day-	Short-term support s	Night-time nursing, etc. (twilight) services				
Mutual-aid		nily support center vices	669 centers (FY2011 grant decision base)			

(Note) The figures for "Visit all families with a baby" and "Home-visit childcare support services" exclude the disaster-stricken areas of the Great East Japan Earthquake (Iwate, Miyagi, and Fukushima Prefectures).

## **Current Status of Diverse Day-Care Measures**

Project name	Contents	Actual status	Establishments in regions	
Certified day-care centers	Facilities to provide day-care services for infants not receiving sufficient nursing care in place of parents working day time, etc. (open 11 hours, 8 day-care services hours, approx. 300 days, in principle)	Day-care centers: 22,666 Infant users: 2.07 million (as of April 1, 2011)	1.05 centers per elementary school district	
Extention chilcare businesses	Providing day-care services of over 11 open hours	16,245 centers (FY2010 actual)	• 71.7% of licensed day-care centers	
Childcare businesses in holidays	Providing day-care services on Sundays and holidays, etc. (* implemented by day-care centers that are open throughout the year)	1,067 centers (FY2011 grant decision base)	• 4.7% of licensed day-care centers • 0.61 centers per municipality	
Night time childcare businesses	Providing night time day-care services up to around 22:00 (* open hours of approx. 11 hours)	77 centers (as of April 1, 2011)	• 0.34% of licensed day-care centers • 0.04 centers per municipality	
Specific childcare business	Providing day-care services for 2-3 days a week when guardians are unable to take care of their children due to part-time work, etc.	1,304 centers (FY2011 grant decision base)	• 5.8% of licensed day-care centers • 0.75 centers per municipality	
Childcare businesses for children with disease and children after disease	Sick children in regions are temporarily taken care of by nurses, etc. in special rooms attached to hospitals/day-care centers, etc.	1,483 centers (FY2011 grant decision base)	1 center per 1,396 children using licensed day-care centers     0.85 centers per municipality	
Family-style day-care services	Providing day-care services for a small number of children mainly younger than 3 at residences, etc. of nursery teachers or family-style caregivers authorized by the mayors of municipalities via training in cooperation with day-care centers	Family-style caregivers: 963 Child users: 3,285 (FY2011 grant decision base)	municipality	

Note: Total number of municipalities is 1,747 (as of April 1, 2011). The number of public elementary schools, as used for determining elementary school district, is 22,048 ("FY2009 School Basic Survey", MEXT).

#### - Current Status and Issues concerning Childcare -

- o Rapid progress in declining birthrate
- The current situation that disrupts people's desire to be married, have children, and raise them
  - Approximately 90% of single males/females intend to get married, with the number of children they wish to have being 2 or more.
  - Environment surrounding children and childcare, including families, communities, and employment, etc. has been changing.
- Support for child and childcare is inadequate in terms of both quality and quantity
  - The percentage of family-related social expenditure of GDP is low (Japan: 1.04%, France: 3.00%, U.K.: 3.27%, and Sweden: 3.35%)
- o Increased sense of isolation and burden of childcare
- o Serious issue of wait-listed children
- Shortage of after school children's clubs or "barriers to the first grade of elementary school"
- o M-shaped curve (percentage of females in their 30s in the labour force)
- Vertically segmented systems/financial resources for childcare support
- Insufficient measures in providing support according to the actual situation of a region

Provision of high quality school education/day-care services at infancy in a comprehensive manner



Quantitative expansion and security of day-care services

- Elimination of wait-listed children
- Support for community-based day-care services

Enhancement of community-based child and childcare support

### Purpose and Main Points of the 3 Draft Acts related to Child and Childcare

#### ■ Purpose of the 3 draft Acts

Promotion of school education/day-care services at infancy and community-based child and childcare support in an comprehensive manner in consideration of the three-party agreement (\*)

"Confirmation on Comprehensive Social Security and Tax Reform (Social Security Part)" (June 15, 2012 by the Democratic Party of Japan, the Liberal Democratic Party of Japan, and the New Komeito at a meeting of the three party leaders regarding comprehensive social security and tax reform (social Security part))

## ■ Main points

- Improvement of the certified child care center system (improvement of kindergarten and day-care center cooperation type certified child care centers)
  - Kindergarten and day-care center cooperation type certified child care centers will involve unification of their certification and guidance/supervision and legal establishment as a school and child welfare facility
- Creation of common benefits across certified child care centers, kindergartens, and day-care centers ("facility type benefits") and benefits for small-scale day-care services, etc. ("community-based day-care benefits")
- Enhancement of community-based child and childcare support (user support, regional centers for childcare support, etc.)

# Common mechanisms for school education/day-care services at infancy and community-based child and childcare support

- o Basic local government units (municipalities) shall be the primary implementers
- Municipalities formulate implementation plans according to local needs and provide benefits/services
- The government and prefectures shall provide multi-layered support to the primary implementers of municipalities
- Financial support from all of society
  - Assumes that permanent financial resources will be secured by the government and local governments through the increase in consumption tax
- Promotion system of the government
- Unification of promotion systems of the government that differ across different systems
- Establishment of Child and Childcare Conferences
  - Establishment of Child and Childcare Conferences as a system in which experts, local governments, representatives of business operators, representatives of workers, those actually engaged in childcare and childcare support, etc. (those engaged in child and childcare support related businesses) can participate in the government process of making childcare support policies, etc.
  - · Obligating municipalities, etc. to make the effort to establish a council system





<sup>\* &</sup>quot;School education" denotes education for children before entering elementary school, as stipulated in the School Education Act (school education at infancy), whereas "day-care services" denotes day-care for infants, as stipulated in the Child Welfare Act. Hereinafter the same.

#### **Outline of Benefits/Projects**

#### Benefits for child and childcare support

#### ■ Facility type benefits

- Common benefits across certified child care centers, kindergartens, and day-care centers
  - \* With private day-care centers municipalities will pay then a commission while also collecting co-payments from the end users (same as at present)

### ■ Community-based day-care benefits

- Small-scale day-care services, family style day-care services, home-visit day-care services, day-care services at offices
- \* Benefits for child and childcare support and community-based day-care benefits are available for early morning/night time/holiday day-care services.
- Child allowances

# Community-based child and childcare support projects

- User support, regional centers for childcare support, temporary childcare, visit all families with a baby, etc. (Scope of coverage legally stipulated)
- (\*) Implemented in cooperation with services implemented by prefectures, including social childcare, etc.
- Extension childcare businesses, childcare businesses for children with diseases and while they are recuperating
- After school children's clubs
- Antenatal checkups
- \* Benefits for child birth/childcare leave (tentative name) → Issues to be discussed in the future

#### **Revision of the Act on Certified Child Care Centers**

- Creation of "unified institutions legally established as both a school and child welfare facility" (new "kindergarten and day-care center cooperation type certified child care center") via revision of the Act on Certified Child Care Centers
  - Transition from existing kindergartens and day-care centers is not an obligation but will be politically promoted
  - Establishing entities shall be limited to the government, local governments, educational institutions, and social welfare juridical persons (entry of joint-stock corporations, etc. disallowed)
- Financial measures will be unified as "facility type benefits" that are common to all certified child care centers, kindergartens, and day-care centers, including the existing 3 types
  - → Securing stable financial resources, including through consumption tax

#### [Type] <Current system> <After the revision> Kindergarten and Day-care centers Kindergarten and day-care center day-care center (child welfare facilities) cooperation type certified child care centers Kindergartens cooperation type (schools and child welfare facilities) (486)Establishing entities shall be o Kindergartens are certified in accordance with the School Education Act o Single certification in accordance with the revised limited to the government. o Day-care centers are certified in accordance with the Child Welfare Act Act on Certified Child Care Centers local governments educational institutions, and social welfare juridical o Guidance and supervision in accordance with the respective legal systems o Unified guidance/supervision o Separate financial measures for kindergartens and day-care centers o Unified financial measures via "facility type benefits" Establishing entities shall be limited to the government, local governments, educational institutions, and social welfare juridical persons Kindergarten type Kindergartens Day-care center (273)(schools) functions Establishing entities shall be limited to the government, local governments, and educational institutions o Facility system remains the same Day-care Day-care center o Unified financial measures via centers (child welfare type Kindergarten (122)"facility type benefits" functions facilities) Establishing entities unlimited Kindergarten Local discretion functions type Day-care center (30)functions Establishing entities unlimited (total number of certified child care centers was 911 (as of April 2012))

#### Provision of child and childcare support according to the status of child and childcare families (image)

# Status and demands of child and childcare families

Families with children aged 3 or older that are not using day-care services and rearing children at home (Needs of child and childcare) School education + childcare support

Families with children aged 3 or older that are using day-care services (Needs of child and childcare) School education + day-care services + after school children's clubs + childcare support

Families with children younger than 3 that are using day-care services

(Needs of child and childcare)
Day-care services +
childcare support

Families with children younger than 3 that are not using day-care services and rearing children at home (Needs of child and childcare)

# Investigation/identification of demands

### Business plans for child and childcare support of municipalities

# Systematic development

#### Education and day-care benefits for children

Certified child care centers, kindergartens, day-care centers = Subject to facility type benefits\* Small-scale day-care service providers
Family style day-care service providers
Home-visit day-care service providers
etc.

Subject to community-based day-care benefits

(Facility type benefits and community-based day-care benefits will be available for early morning/night time/holiday day-care services)

## Community-based child and childcare support projects

Regional centers for childcare support, temporary childcare Visit to all families with a baby, etc.

- \* Scope of coverage is legally stipulated
- Extension childcare businesses
- Childcare businesses for children with disease and children after disease

After-school children's clubs

<sup>\*</sup> Certified facilities and business operators shall be subject to facility type benefits and community-based day-care benefits

## Day-Care Centers, etc.

# Detailed Data 1 Changes in Number of Day-Care Centers, etc.

(As of April 1 of each year)

	Numbe	er of day-care	centers	Capaci	ty of day-care	centers	Number of children enrolled in day-care centers			
Year	Total (centers)	Public managed (Public, from 2004)	Private managed (Private, from 2004)	Total (centers)	Public managed (Public, from 2004)	Private managed (Private, from 2004)	Total (centers)	Public managed (Public, from 2004)	Private managed (Private, from 2004)	
1997	22,398	13,064	9,334	1,914,871	1,113,000	801,871	1,642,754	889,804	752,950	
1998	22,332	12,960	9,372	1,913,951	1,103,838	810,113	1,691,270	910,699	780,571	
1999	22,270	12,875	9,395	1,917,536	1,099,603	817,933	1,736,390	925,412	810,978	
2000	22,195	12,723	9,472	1,923,157	1,092,911	830,246	1,788,425	945,784	842,641	
2001	22,214	12,589	9,625	1,936,881	1,086,452	850,429	1,828,225	954,781	873,444	
2002	22,268	12,426	9,842	1,957,504	1,080,335	877,169	1,879,568	967,901	911,667	
2003	22,354	12,246	10,108	1,991,145	1,074,521	916,624	1,920,599	970,405	950,194	
2004	22,490	12,358	10,132	2,028,110	1,100,268	927,842	1,966,958	1,002,001	964,957	
2005	22,570	12,090	10,480	2,052,635	1,087,834	964,801	1,993,796	987,854	1,005,942	
2006	22,699	11,848	10,851	2,079,317	1,076,548	1,002,769	2,004,238	967,503	1,036,735	
2007	22,848	11,602	11,246	2,105,254	1,063,369	1,041,885	2,015,337	944,566	1,070,771	
2008	22,909	11,327	11,582	2,120,934	1,046,694	1,074,240	2,022,227	919,559	1,102,668	
2009	22,925	11,009	11,916	2,131,929	1,025,838	1,106,091	2,040,934	901,119	1,139,815	
2010	23,069	10,760	12,309	2,158,045	1,010,317	1,147,728	2,080,072	890,477	1,189,595	
2011	22,666	10,106	12,560	2,150,078	964,051	1,186,027	2,074,644	849,105	1,225,539	

Source: "Report on Social Welfare Administration and Services", Statistics and Information Department, Minister's Secretariat, MHLW (Note) 1. The figures for 2011 are approximate figures that exclude Iwate Prefecture apart from Morioka City, Miyagi Prefecture apart from Sendai City, and Fukushima Prefecture apart from Koriyama City and Iwaki City due to the impact of the Great East Japan Earthquake.

- 2. The number of children enrolled in day-care centers up to 1997 denotes the number children received day-care services.
- 3. Categories of "Public managed" and "Private managed" have been changed to "Public" and "Private" in 2004.

# Detailed Data 2 Changes in Number of Child Welfare Facilities Established

V		Child cen	iters	Child play space				
Year	Total	Public managed	Private managed	Total	Public managed	Private managed		
1965	544	412	132					
1970	1,417	1,295	122	2,141	2,049	92		
1975	2,117	1,769	348	3,234	3,097	137		
1980	2,815	2,376	439	4,237	4,092	145		
1985	3,517	2,943	574	4,173	4,025	148		
1990	3,840	3,137	703	4,103	3,958	145		
1995	4,154	3,275	879	4,150	3,975	175		
1997	4,267	3,312	955	4,181	4,007	174		
1998	4,323	3,287	1,036	4,152	3,984	168		
1999	4,368	3,295	1,073	4,143	3,995	148		
2000	4,420	3,259	1,161	4,107	3,933	174		
2001	4,577	3,255	1,322	4,025	3,840	185		
2002	4,611	3,244	1,367	3,985	3,799	186		
2003	4,673	3,210	1,463	3,926	3,741	185		
2004	4,693	3,187	1,506	3,827	3,646	181		
2005	4,716	3,200	1,516	3,802	3,643	159		
2006	4,718	3,125	1,593	3,649	3,477	172		
2007	4,700	3,051	1,649	3,600	3,430	170		
2008	4,689	3,022	1,667	3,455	3,292	163		
2009	4,360	2,757	1,603	3,407	3,298	109		
2010	4,345	2,732	1,613	3,283	3,193	90		

Source: "Survey of Social Welfare Institutions", Statistics and Information Department, Minister's Secretariat, MHLW (Note) The figures up to 1970 are compiled as of the end of December and the figures from 1975 onward are compiled as of October 1 of each year.

There has been a change in the response rate for 2009 due to the different survey methods, etc., thus yearly comparisons with the figures before 2009 should not be made.

#### 

oster arents	Foster pare	nts entrusted to take children at home	()		Number of entrusted children (persons) 3,876	Family homes	Taking care of children at guardians' residences (capacity of 5-6 persons)		
	Classification	Childcare foster parents	6,121	2,368	2,993		Number of homes	145	
	(foster parents may involve	Specialized foster parents	572	155	172		Number of fiornes	145	
multiple		Adopting foster parents	1,840	201	179		Number of	407	
registrations)	Relative foster parents	367	359	532		entrusted children	497		

Facilities	Infant homes	Foster homes	Short-term therapeutic institutions for emotionally disturbed children	Children's self-reliance support facilities	Maternal and child living support facilities	Self-reliant assistance homes	
Subjected children	37		Children with mild emotional disturbance	Children who have already committed or are likely to commit delinquencies and other children in need of daily life guidance, etc. due to their family environment or other environmental reasons	Females without a spouse or females in equivalent circumstances and any children who must be removed from their custody	Children that had completed their compulsory education and left their foster homes, etc.	
Number of facilities	129	585	37	58	261	82	
Capacity	3,778 persons	34,522 persons	1,664 persons	4,024 persons	5,404 households	504 persons	
Present number	ent 2.963 persons 29.114 persons		1,178 persons	1,548 persons	3,850 households 6,015 children	310 persons	

Small-scale group care	650 facilities
Community-based small-scale foster homes	221 facilities

<sup>\*</sup> The capacity, present number, number of foster parents, and number of entrusted children are based on the Report on Social Welfare Administration and Services (as of the end of March 2011)

(those for Fukushima Prefecture from the Family Welfare Division)

<sup>(</sup>those for Fukushima Prefecture from the Family Welfare Division)

\* The number of facilities, number of homes, and number of facilities of small-scale group care, etc. from the Family Welfare Division (as of October 1, 2011)

<sup>\*</sup> The capacity, etc. of self-reliant assistance homes from the Family's Welfare Division (as of march 1, 2011)

<sup>\*</sup> Children's self-reliance support facilities include 2 national facilities

# **Child Allowance System**

# Overview

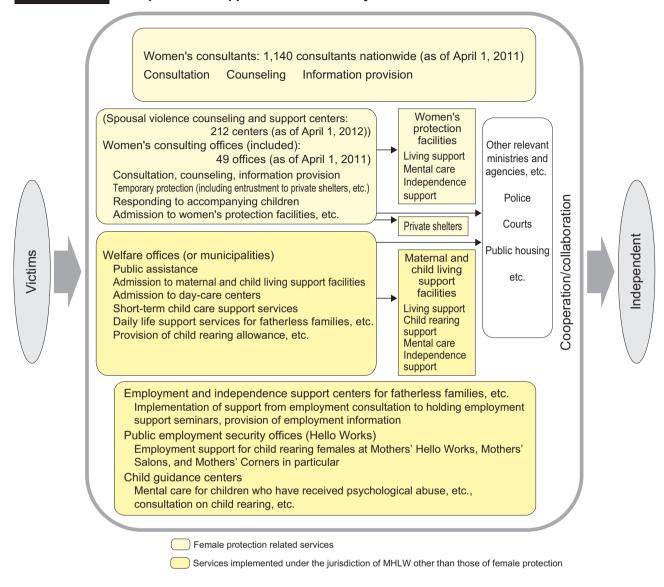
# **Child Allowance System**

Objective	responsibility for c children in thereby	With the basic understanding that parents or guardians are primarily responsibility for childcare child allowances are provided to anyone raising children in thereby contributing to the stable family lives, etc. and growth of children who will be the future generation.								
Subjected children	From newborn thro March 31 after the	ough to the age of junior high school graduation (until the first eir 15th birthday)								
Income limit	Exists (For example and wife, and 2 ch	e: An annual income of ¥9.6 million for a household of husband ildren)								
Benefit amount	Age 3 or older I	¥15,000/month out before elementary school graduation (first/second child) ¥10,000/month out before elementary school graduation (third or later child) ¥15,000/month								
Share of expenses	(Younger than 3) Employees  Non-employees  Special benefits  Public employees	(Age 3 or older but before junior high school graduation)  Business operators 7/15 National government 16/45 Local governments 8/45  National government 2/3 Local governments 1/3  National government 2/3 Local government 1/3  Attached agencies 10/10  (Age 3 or older but before junior high school graduation)  National government 2/3 Local government 2/3 Local government 1/3  Attached agencies 10/10								
Benefit expenses		FY2012 budget  Total benefit amount ¥2,285.7 billion National government ¥1,328.3 billion Local governments ¥783.1 billion Business operators ¥174.2 billion								

# **DV (Domestic Spousal Violence) Prevention Measures**

#### Overview

#### Independence Support for DV Victims by MHLW

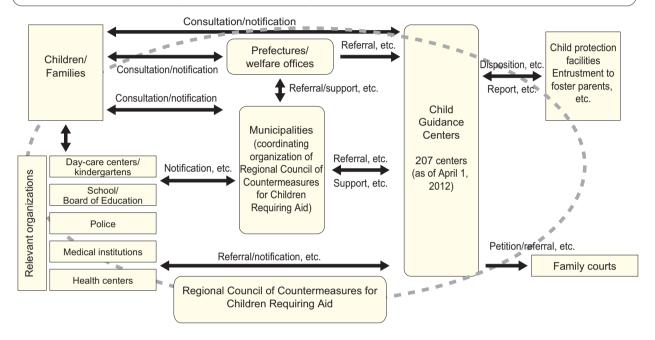


#### **Child Abuse Prevention Measures**

#### **Overview**

#### **Child Abuse Prevention System in Regions**

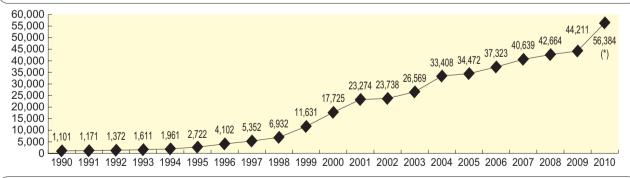
- The conventional child abuse prevention measures had child guidance centers as the only entity that handled child abuse cases.
   The 2004 revision of the Child Abuse Prevention Act, etc., however, added "municipalities" to the entities that are notified of any child abuse in thereby establishing a dual-layer structure system consisting of "municipalities" and "child guidance centers".
- $\circ$  Number of child abuse consultations handled by municipalities 40,222 cases in FY2005  $\rightarrow$  67,232 cases in FY2010
- The establishment of Regional Council of Countermeasures for Children Requiring Aid has been making progress in respective municipalities (established in 95.6% of municipalities (98.7% with voluntarily established child abuse prevention networks included) as of April 1, 2010)
- The 2008 revision of Child Welfare Act enabled any children requiring child care support identified via home visit services for all
  families with infants, etc. and pregnant women in particular need of support before childbirth, in addition to children requiring
  protection, to be included as subjects for support provided by the Council from April 2009 on.



#### **Detailed Data**

#### Changes in Number of Child Abuse Consultations and Cases of Deaths from Child Abuse

- The number of child abuse consultations handled at child guidance centers nationwide had increased by 480% in FY2010 from FY1999 (before the Child Abuse Prevention Act).
- \* The figures exclude Fukushima Prefecture due to the impact of the Great East Japan Earthquake.



o The number of cases of deaths due to child abuse remains at a high level.

	First Report				nd Re			d Rep			rth Re			h Rep			h Rep			nth Re	
	(2003.7.1-2003.12.31)			(2004.1	1.1-2004	.12.31)	(2005.1.1-2005.12.31)			(2006.1.1-2006.12.31)			(2007.1.1-2008.3.31)		(2008.4.1-2009.3.31)			(2009.4.1-2010.3.31)			
	Abuse death	Suicide	Total	Abuse death	Suicide	Total	Abuse death	Suicide	Total	Abuse death	Suicide	Total	Abuse death	Suicide	Total	Abuse death	Suicide	Total	Abuse death	Suicide	Total
Cases	24	_	24	48	5	53	51	19	70	52	48	100	73	42	115	64	43	107	47	30	77
Persons	25	_	25	50	8	58	56	30	86	61	65	126	78	64	142	67	61	128	49	39	88

<sup>\*</sup> The figures were taken from the results of verifying any cases of death due to child abuse in the First through to the Seventh Report

# **Independence Support Measures for Fatherless Families**

#### Overview

#### Outline of Independence Support Measures for Fatherless Families

- The revision of the Act on Welfare for Mothers with Dependents and Widows and Child Rearing Allowance Act, etc. that took place in 2002 reinforced measures to use to provide "comprehensive support toward employment/independence".
- More concretely, <u>four measures</u> have been promoted, namely <u>"child rearing/living support measures"</u>, <u>"employment support measures"</u>, "measures for securing child care expenses", and "financial support measures".

#### Promotion Plans for Independence of Fatherless families and widows

(formulated by local governments but with the basic policies of the government taken into consideration)



# Child rearing and living support

- Legal provision of priority admission to day-care centers
- Implementation of child rearing and living support measures through dispatched helpers, etc.
- Enhancement of functions of Maternal and Child Living Support Facilities, including establishment of satellite-type facilities, etc.



#### **Employment support**

- O Promotion of Employment and Independence Support Centers for Fatherless Families, etc. services
- Formulation of independence support programs for fatherless families according to the actual situation of the individual family in cooperation with Hello Works, etc.
- Provision of benefits for the ability development, etc. of fatherless families
- Implementation of vocational training with preparatory lectures, etc.



# Securing child care expenses

- Creation of support centers for consultations on childcare expenses
- Legal establishment of the obligation to make the effort to pay child care expenses
- O Distribution of "handbook on child care expenses" and leaflets
- Promotion of ensured execution thorough revision of the civil execution system



#### Financial support

- Provision of child rearing allowance
- Enhancement of welfare loans for fatherless families and widows from the point of view of supporting their independence

<sup>\*</sup> Measures indicated with ⊚ also apply to motherless families.
Measures indicated with ⊙ partially apply also to motherless families.

#### Outline of Welfare Measures for Fatherless Families, etc.

	Provision of	Fatherless families	Recipients:	1,055,181	persons *1	d)	Housing	Special consideration		
rity	child rearing	with parents being					measures	for public housing		
j	allowance	divorced	Eligible children	: 1,615,541	persons *1	ll g	Livelihood	[1] Fatherless family daily living support facilities	Facilities:	265 *1
secul		(refer to detailed data)				be de	guidance,	[2] Maternal and child welfare centers	Facilities:	59 *2
		Pension for fatherless	Recipients:	99,045	cases *1	l g	etc.	[3] Rest homes for fatherless families	Facilities:	4 *2
Income		families				fori		[4] Counselors for independence of families	Counselors	: 1,574 *1
n c		Survivor's basic	Recipients:	4,755,053	cases *1	es f		[5] Daily living support services for families	Cases:	5,608 *1
		pension *3				ll an		[6] Day-care measures (priority enrollment)		
	Loans of welfare	Low or no-interest	Loans:	49,779	cases *1	eas				
	funds for mothers	loans to fatherless				Σ				
	with dependent	pendent (widow) households				_	Tax	Income deduction for fatherless families,	Widow's de	duction
	children					읉	measures	etc.	Widower's o	deduction
	Loans of welfare		Loans:	1,327	cases *1	axe		System of deducting interest from taxable	Income tax	
	funds for widows					<u> </u>		incom	Resident ta:	x

Source: Equal Employment, Children and Families Bureau, MHLW

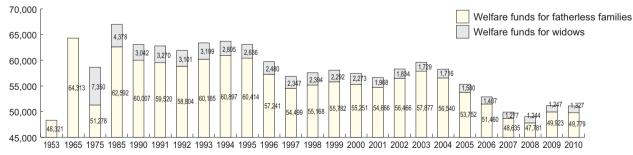
(Note) The figures indicated with \*1 are as of the end of FY2010, \*2 as of October 1, 2010, and \*3 for all recipients regardless of the relationship, and including the former Act.

# Detailed Data 1 Child Rearing Allowance

Purpose	The promotion of child welfare by contributing to the stable lives of fatherless families resulting from divorce, etc. and their independence (allowance also provided to motherless families from August 2010 on)		
Recipients	<ul> <li>Mothers with custody of, or other guardians (grandparents, etc.), who are caring for their children (* prior to the first March 31 after their 18th birthday or with specific disabilities younger than 20; hereinafter the same) but who receive no living expenses from the fathers due to divorce of their parents, etc.</li> <li>Fathers with custody of and sharing living expenses with children that do not receive living expenses with the mothers due to the divorce of their parents, etc.</li> </ul>		
Monthly amount of allowance	One child: \$\frac{\fir}}}{\frac{\f{\frac{\frac{\frac{\frac{\frac{\frac{\frac{\		
Income limit	The annual income of recipients of the previous year must be less than ¥1.30 million (2-person households) An annual income of ¥1.30 million or more but less than ¥3.65 million results in the amount of the allowance being reduced by ¥10 up to ¥31,650 in units of ¥10 and according to the income.  With guardians rearing orphans, etc. the annual income of the previous year must be less than ¥6.10 million (6-person households).  Anyone qualified to receive the allowance applies for it and then the prefectural governor or the mayor or head of a town/villages with a welfare office authorizes it and the allowance is then provided via financial institutions 3 times a year (in April, August, and December).		
Methods of provision			
Provision status (as of the end of FY2010)	Number of recipients:         1,055,181 (fatherless households: 969,973, motherless households: 55,389, others: 29,819           Breakdown of fatherless households by reason         Breakdown of motherless households by reason           Separated Others:         1,514 (1		

Source: Equal Employment, Children and Families Bureau, MHLW

### Detailed Data 2 Changes in Number of Loans from Welfare Funds for Fatherless Families and Widows



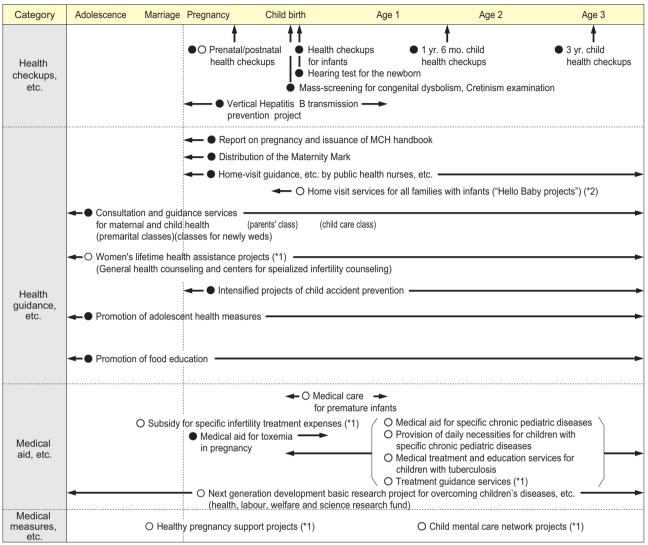
Source: Equal Employment, Children and Families Bureau, MHLW

#### **Maternal and Child Health Measures**

#### **Overview**

### **Primary Measures for Maternal and Child Health**

(As of April 2012)



O State-subsidized projects Projects on general finance

<sup>\*1</sup> General support projects for maternal and child health measures \*2 Projects using subsidy for child rearing support

<sup>(</sup>Note) Of required number of health checkups for pregnant women (approx. 14 times), 5 are funded by local governments and 9 by state subsidy (1/2) and local government (1/2) through support fund for health checkups for pregnant women (until FY2012).

#### **Promotion System of Maternal and Child Health Services**

	Municipalities (Health centers)  O Basic maternal and child health services		Prefectures (Health centers)  O Specialized maternal and child health services
Health checkups, etc.	Health checkups for expectant or nursing mothers, infants and toddlers (those aged 1 year and 6 months, those aged 3)		Screening for congenital dysbolism, etc
Health care guidance, etc.	Issuance of the Maternal and Child Health (MCH) handbook     Pre-marital class, mothers' class, child-rearing class, etc.	Technical assistance	Infertility counseling, health care education for women, etc.
Home-visit guidance	Home-visit guidance for expectant or nursing mothers and newborns		Home-visit guidance for premature infants
Medical aid, etc.			Medical care for premature babies, medical aid projects for specific chronic pediatric diseases, etc.

## Detailed Data 1 Changes in Maternal and Child Health Indices

Year	Live birth rates (per 1,000 population)	Infant mortality rate (per 1,000 live births)	Neonatal mortality rate (per 1,000 live births)	Perinatal death rate (per 1,000 total births <sup>1)</sup> )	Maternal mortality rates (per 100,000 total births <sup>2)</sup> )	Foetal death rates (per 1,000 total births <sup>2)</sup> )
1965	18.6	18.5	11.7		80.4	81.4
1975	17.1	10.0	6.8		27.3	50.8
1985	11.9	5.5	3.4	15.4	15.1	46.0
1995	9.6	4.3	2.2	7.0	6.9	32.1
1997	9.5	3.7	1.9	6.4	6.3	32.1
1998	9.6	3.6	2.0	6.2	6.9	31.4
1999	9.4	3.4	1.8	6.0	5.9	31.6
2000	9.5	3.2	1.8	5.8	6.3	31.2
2001	9.3	3.1	1.6	5.5	6.3	31.0
2002	9.2	3.0	1.7	5.5	7.1	31.1
2003	8.9	3.0	1.7	5.3	6.0	30.5
2004	8.8	2.8	1.5	5.0	4.3	30.0
2005	8.4	2.8	1.4	4.8	5.7	29.1
2006	8.7	2.6	1.3	4.7	4.8	27.5
2007	8.6	2.6	1.3	4.5	3.1	26.2
2008	8.7	2.6	1.2	4.3	3.5	25.2
2009	8.5	2.4	1.2	4.2	4.8	24.6
2010	8.5	2.3	1.1	4.2	4.1	24.2
2011	8.3	2.3	1.1	4.1		23.9

Source: "Vital Statistics", Statistics and Information Department, Minister's Secretariat, MHLW

(Note) 1. The figures denote the sum of the number of live births and that of foetal deaths at 22 completed weeks and over of gestation.

- 2. The figures denote the sum of the number of live births and that of foetal deaths.
- 3. The figures for 2011 are preliminary numbers.

#### Detailed Data 2 Status of Screening for Inborn Error of Metabolism, etc. (FY2010)

Ni mala an af laintha	Screening for inborn error of metabolism		Screening for cretinism	
Number of births (A) (person)	Screened (B) (person)	Screening rate (B/A) (%)	Screened (B) (person)	Screening rate (B/A) (%)
1,062,077	1,139,246	107.3	1,133,310	106.7

Source: Equal Employment, Children and Families Bureau, MHLW

(Note) The screening rates may exceed 100% because rescreened low-weight children with 2,000g or less are included in the number of those screened.

### Detailed Data 3 Number of Cases of Medical Care Benefits for Premature Babies, etc.

Home-visit guid	dance <sup>1)</sup>	Number of cases where provision of
Actual number of persons received guidance	Cumulative number of persons received guidance	benefits for medical aid for premature infants was decided <sup>2)</sup>
58,901	74,962	30,264

Source: "Report on Regional Public Health Services and Health Promotion Services" (FY2010), Statistics and Information Department, Minister's Secretariat, MHLW

"FY2010 Report on Social Welfare Administration and Services", Statistics and Information Department, Minister's Secretariat, MHLW for the number of cases where provision of benefits for medical aid for premature infants was decided.

- (Note) 1. The figures do not include some municipalities in Iwate Prefecture (Kamaishi City, Otsuchi Town, Miyako City, and Rikuzentakata City), clinics and municipalities in Miyagi Prefecture apart from Sendai City, and some municipalities in Fukushima Prefecture (Minamisoma City, Naraha Town, Tomioka Town, Kawauchi Village, Futaba Town, Iitate Town, and Aizuwakamatsu City) due to the impact of the Great East Japan Earthquake.
  - 2. The figure excludes Fukushima Prefecture (apart from Koriyama City and Iwaki City) due to the impact of the Great East Japan Earthquake.